



Tomas Carlsson

CEO



Continuing on the improvement trajectory

All contracting units better than last year

Strong letting in PD

Industry still has potential to improve

Demand continued strong



EBIT Q2 Contracting Improved earnings. 30% up compared to last year Industry Earnings and volumes on par with last **75** year but room for improvement -1 24 487 483 **Property Development** -93 No project recognized in profit Other & eliminations Normal levels

2021



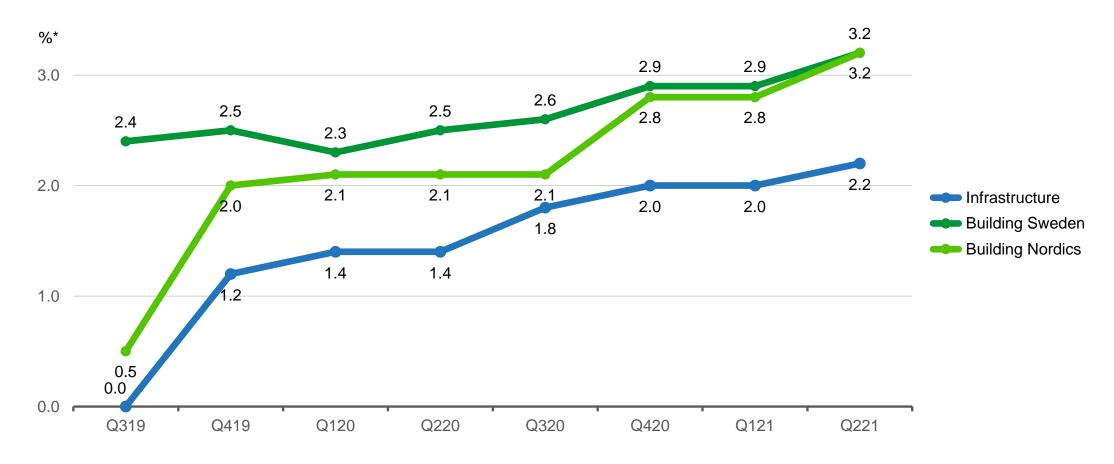
Contracting

Other & elim

Industry

2020

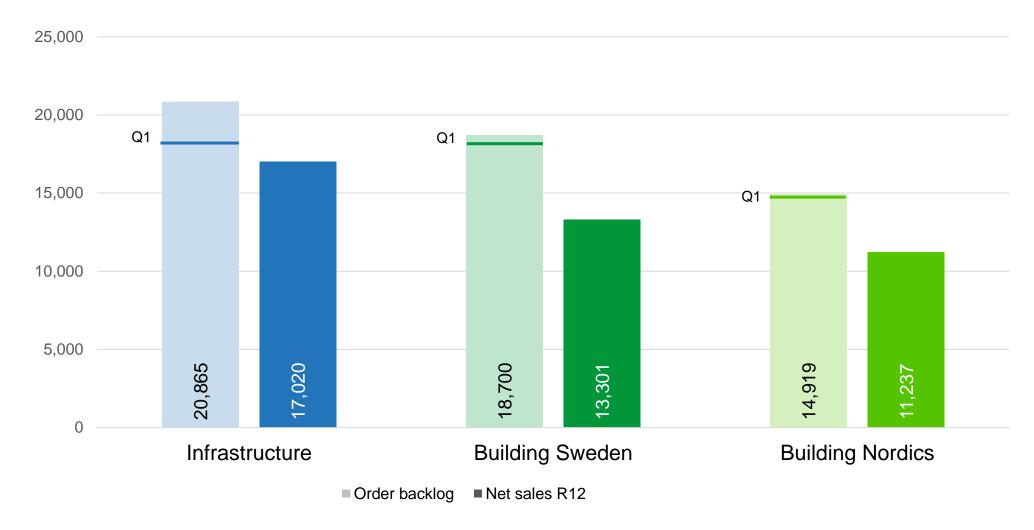
Contracting: Good margins



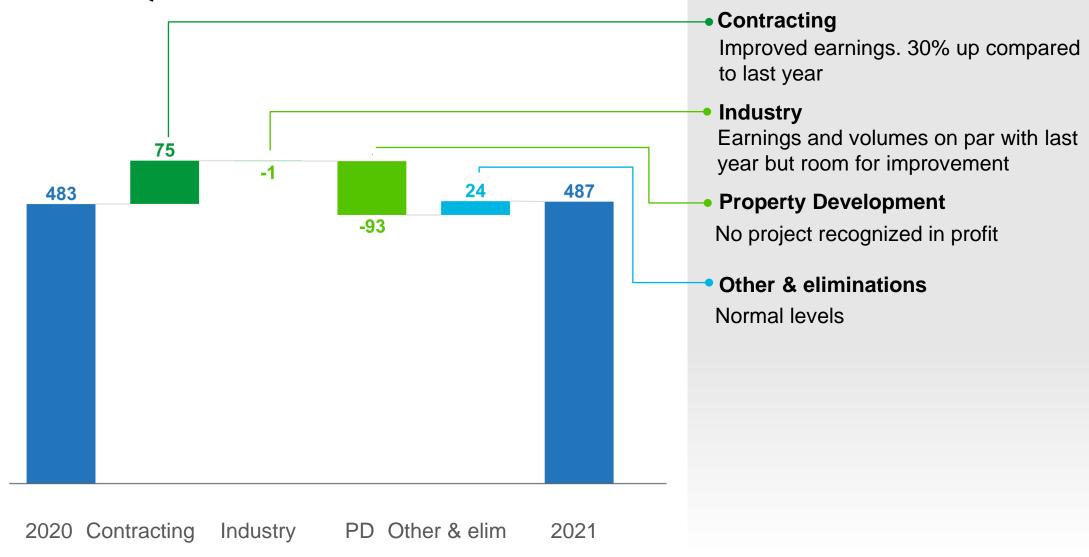
^{*}R12 EBIT margin. BA Infrastructure without Road Services



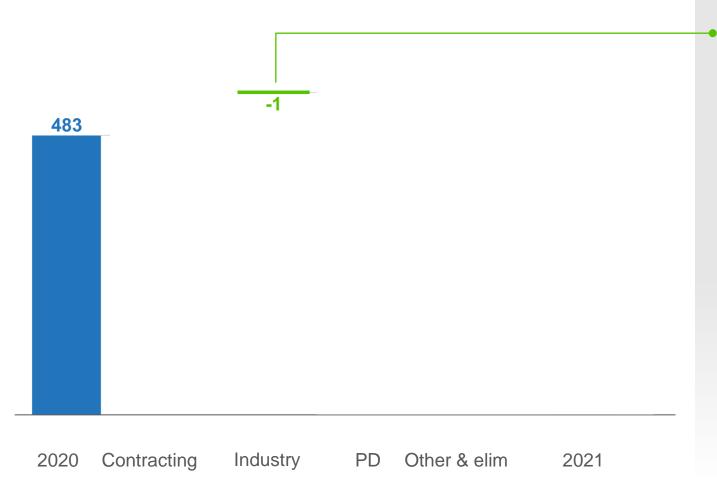
Contracting: Strong order backlog







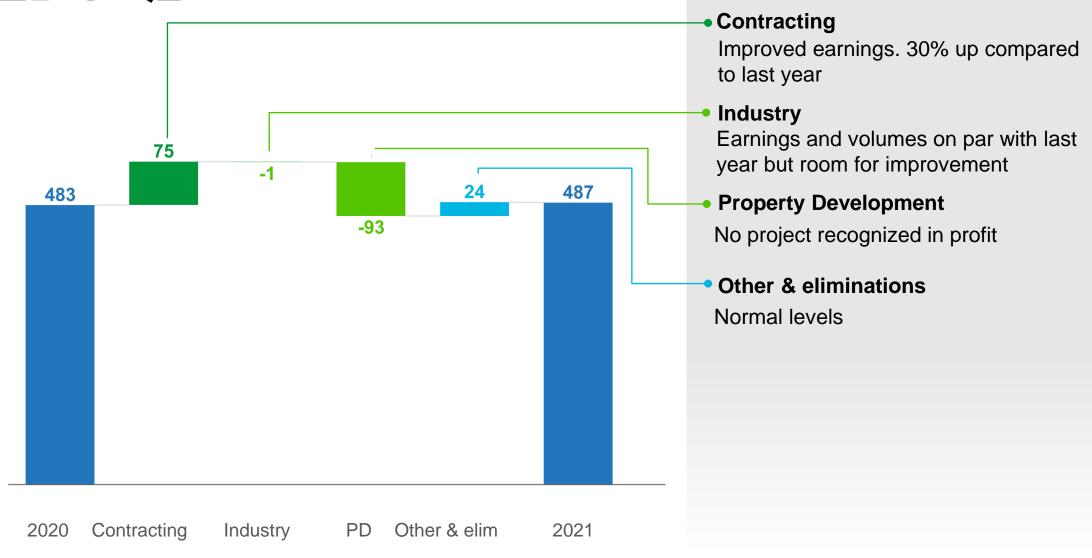




Industry

- Earnings and volumes on par with last year
 - Positive impact from efficiency program in asphalt
 - Negative impact from loss-making asphalt unit in Finland – on FY same level as 2020 expected, but earlier in the year

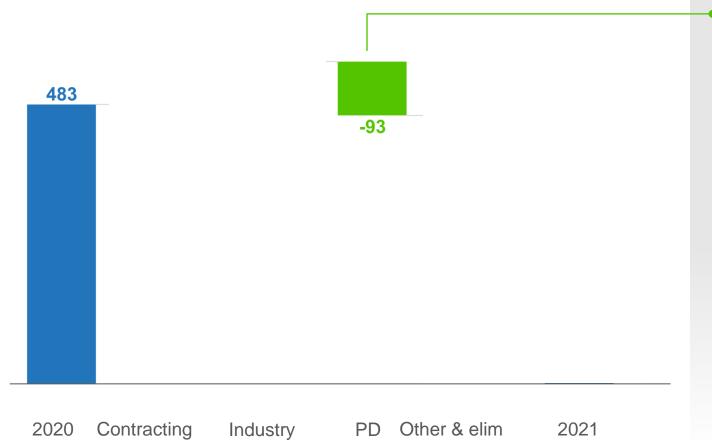






Property Development

No project recognized in profit

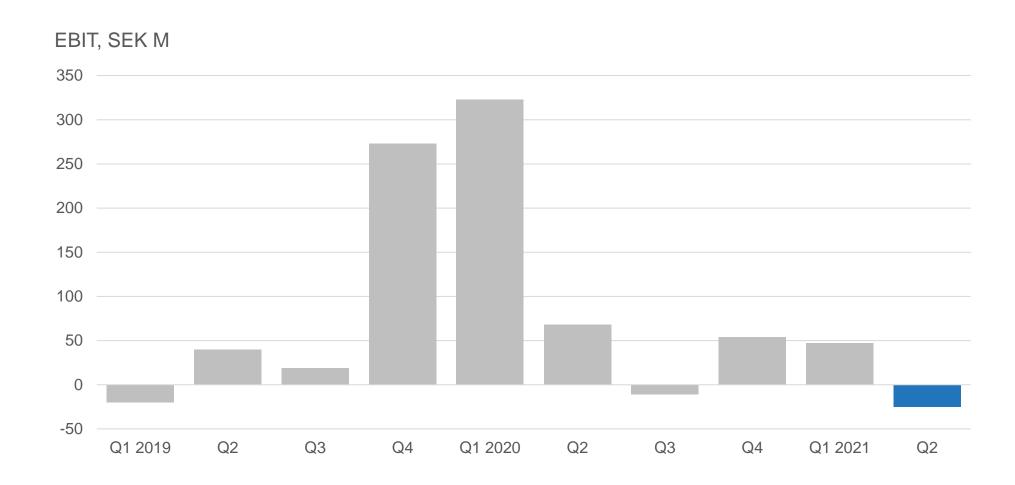




10

Property Development: Earnings variable

Profit recognition when sold and completed – provisions for rental guarantees etc

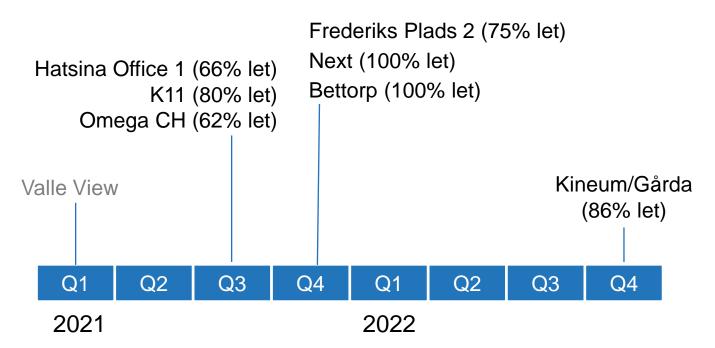




15 ongoing property development projects

Offices in strong locations

Expected profit recognition for sold projects



NCC AB

Ongoing unsold projects

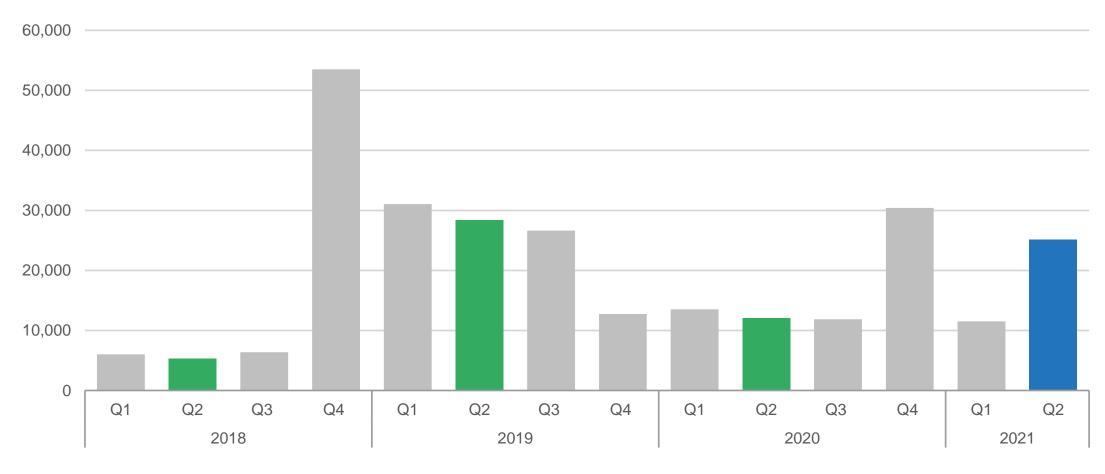
(% completed / % let)

- Bromma Blocks (75/57)
- MIMO (16/31)
- We Land (15/22)
- Brick Studios (48/57)
- Kontorvaerket 1 (19/100)
- Våghuset (49/33)
- Fredriksberg D (42/98)
- Kulma21 (40/5)



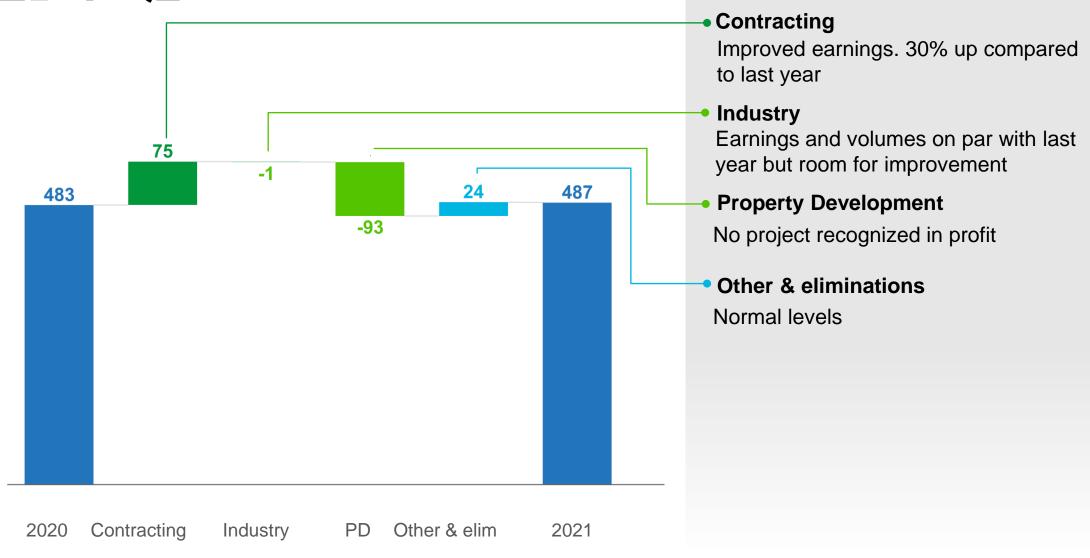
Strong letting in the quarter

24 new contracts in Q2



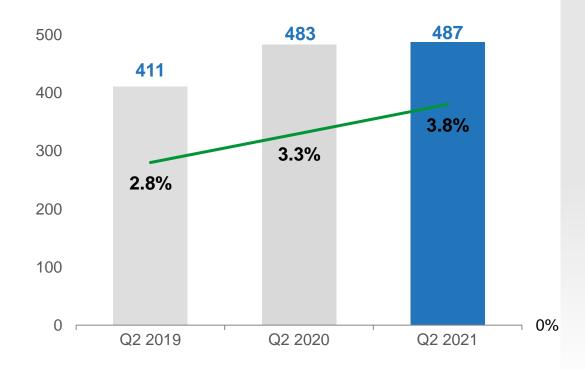






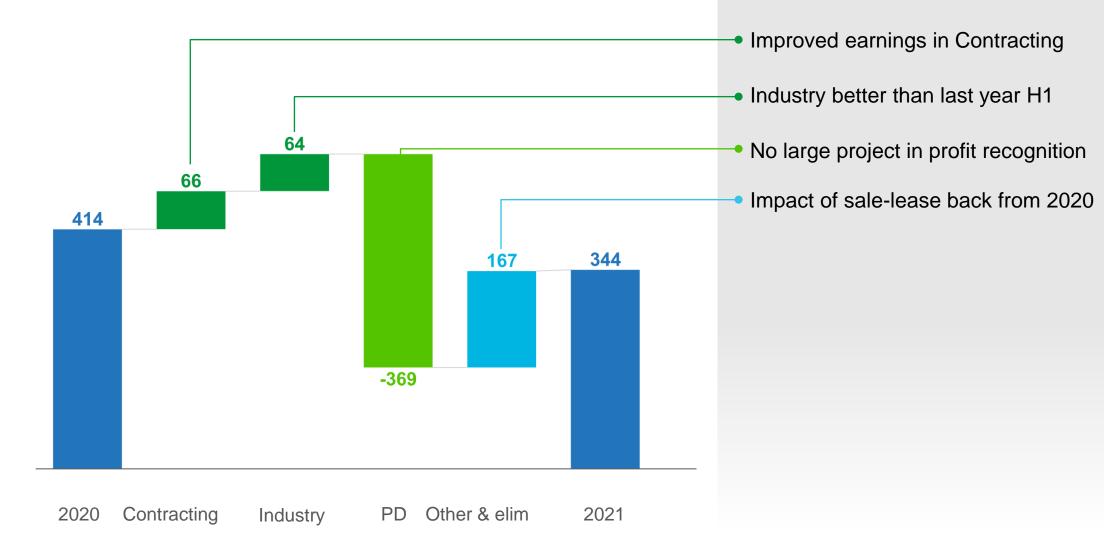


EBIT and margin, Q2



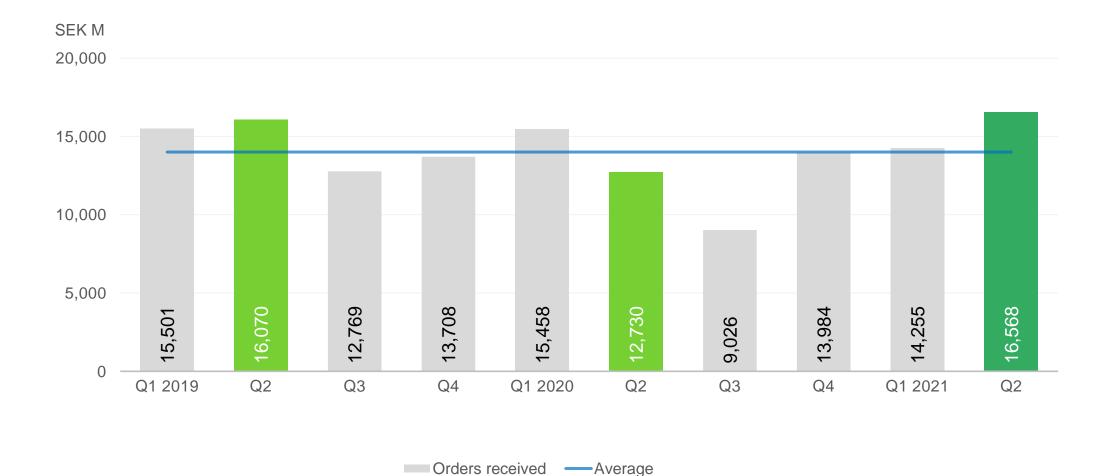


Jan – Jun 2021





Orders received





Residential orders received





Water and sewage projects – orders received

NCC has competitive edge throughout the water and sewage process



Margretelund treatment plant, in phase 1



Käppala treatment plant, in phase 1



Gardermoen treatment plant, 240 MSEK



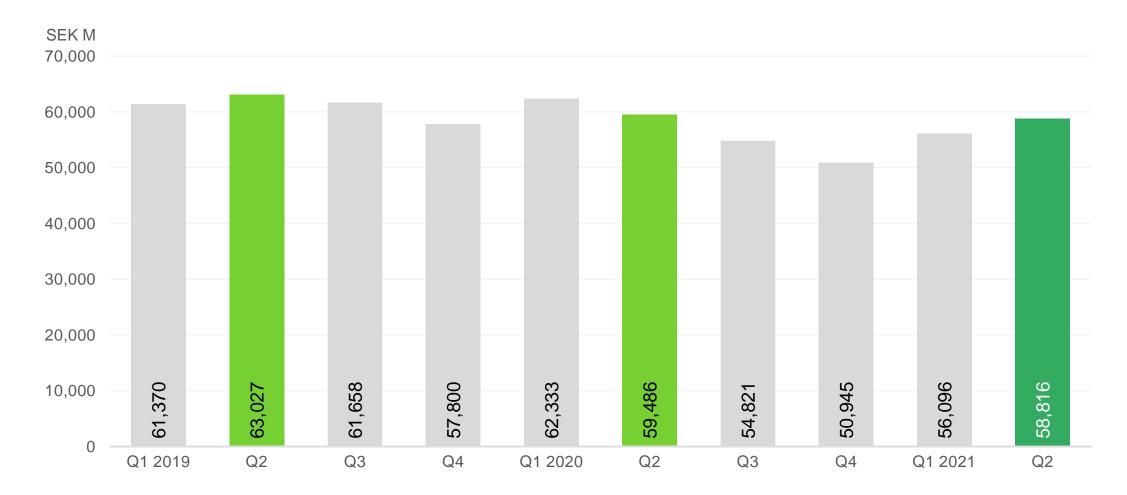
Kungsängsverket, treatment plant 270 MSEK

>25 projects with early involvement during the last five years



19 July 21, 2021 NCC AB

Order backlog

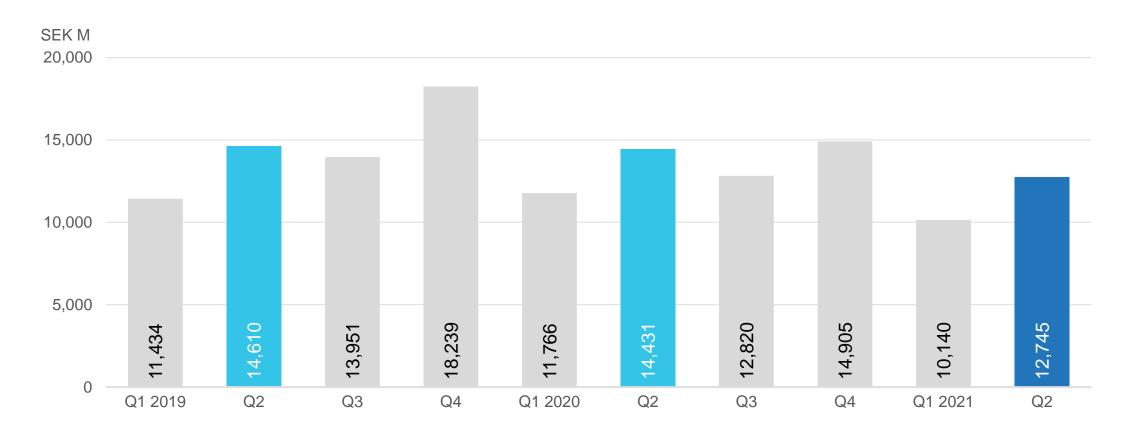




20

Net Sales

Lower orders received last year and no PD project recognized





Market

- Generally good demand in all markets
- High activity demonstrated also by strong letting
- Concrete supply severe impact if Cementa factory in Sweden would close
 - Assessing the situation together with suppliers and the industry



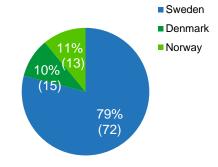
Susanne Lithander

CFO



NCC Infrastructure

Strong orders received and earnings up



			R12			
	Q	Q2		Jun	Jul-Jun	Jan-Dec
SEK M	2021	2020	2021	2020	2020/2021	2020
Orders received	6,769	3,253	12,202	8,028	18,254	14,080
Order backlog	20,865	19,760				16,200
Net sales	4,118	4,763	7,604	8,856	17,020	18,271
EBIT	115	105	154	145	366	357
EBIT margin, %	2.8	2.2	2.0	1.6	2.2	2.0





NCC Building Sweden

On a strong trajectory

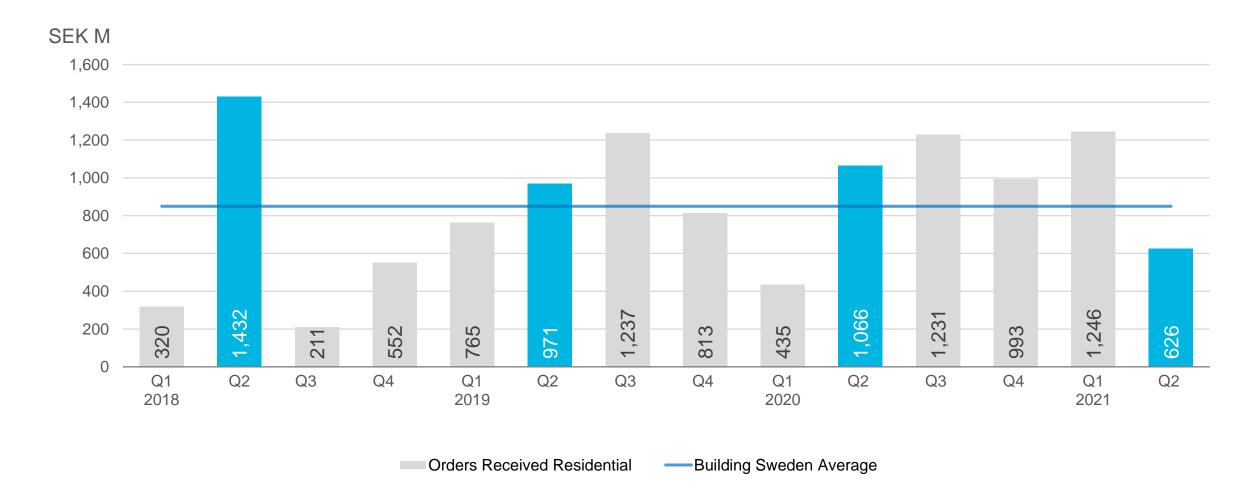
	Q2		Jan-	Jun	R12 Jul-Jun	Jan-Dec	
SEK M	2021	2020	2020	2020	2020/2021	2020	
Orders received	4,203	3,729	7,869	8,187	14,166	14,484	
Order backlog	18,700	17,898				17,670	
Net sales	3,697	3,464	6,775	6,849	13,301	13,375	
EBIT	129	90	219	177	423	381	
EBIT margin, %	3.5	2.6	3.2	2.6	3.2	2.9	





NCC Building Sweden

44% rentals in 2021

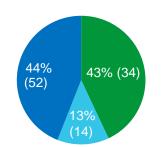




26

NCC Building Nordics

Improving across markets



Denmark

■ Norway ■ Finland

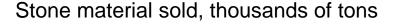
	Q2		Jan-	Jun	R12 Jul-Jun	Jan-Dec
SEK M	2021	2020	2021	2020	2020/2021	2020
Orders received	2,906	2,179	4,999	5,426	11,449	11,877
Order backlog	14,919	15,178				14,856
Net sales	2,680	3,142	5,100	5,997	11,237	12,134
EBIT	88	62	127	112	358	343
EBIT margin, %	3.3	2.0	2.5	1.9	3.2	2.8

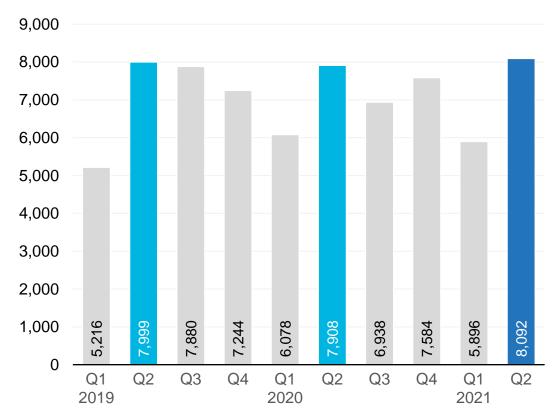




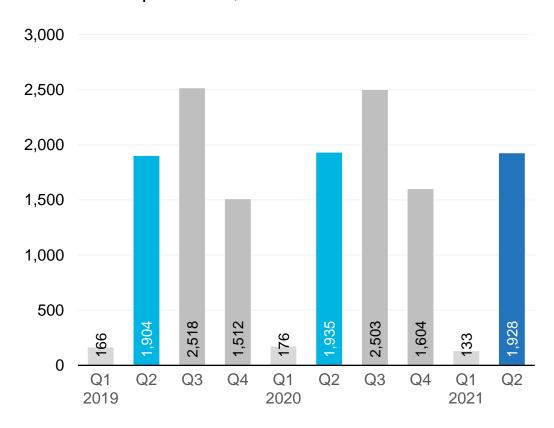
NCC Industry: Stone and asphalt volumes

Volumes on par with previous years





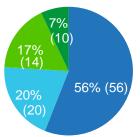
Asphalt sold, thousands of tons





NCC Industry


Positive earnings effect from new organization – negative from Asphalt Finland



D42

	■ Denm
7% (10)	■Norwa
17% (14)	■Finlan
56% (56) (20)	

	Q2		Jan-	Jun	R12 Jul-Jun	Jan-Dec	
SEK M	2021	2020	2021	2020	2020/2021	2020	
Orders received	2,984	3,315	5,868	6,235	10,238	10,605	
Net sales	3,107	3,139	3,929	4,065	10,732	10,869	
EBIT	243	244	-55	-119	450	386	
Operating margin %	7.8	7.8	-1.4	-2.9	4.2	3.5	
ROCE %					8.5	7.8	





NCC Property Development

No project recognized in profit, investing in future projects

	Q2		Jan-	Jun	R12 Jul-Jun	Jan-Dec
SEK M	2021	2020	2021	2020	2020/2021	2020
Net sales	40	679	1,175	2,255	1,657	2,737
EBIT	-25	68	22	391	65	434
Capital employed	6,401	5,337			6,401	6,433
EBIT margin %	-62.6	10.1	1.9	17.3	3.9	15.9
ROCE %					1.1	8.0

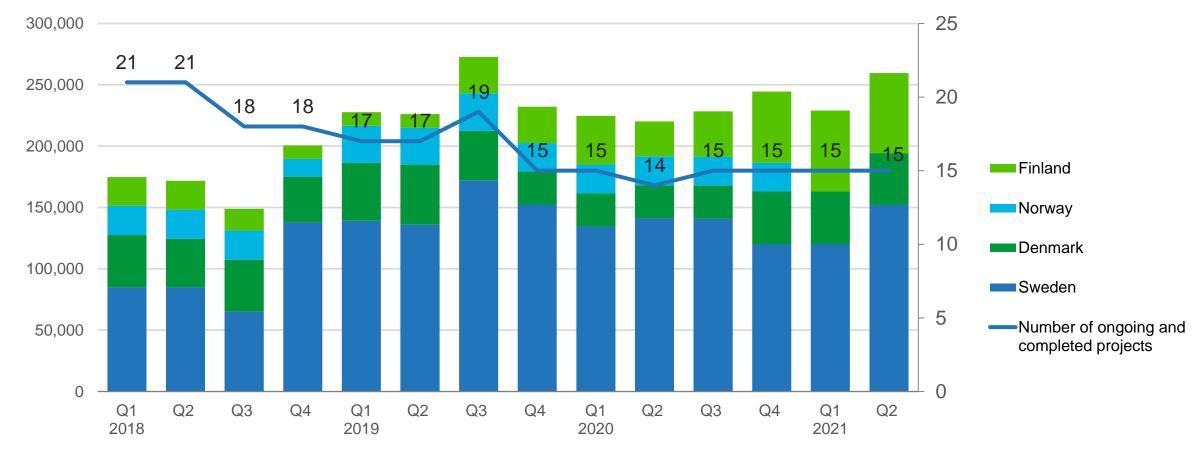




One new project started in Q2

- project "MIMO" in Sweden. One minor residual project sold with no earnings effect

Lettable space in ongoing projects, sqm



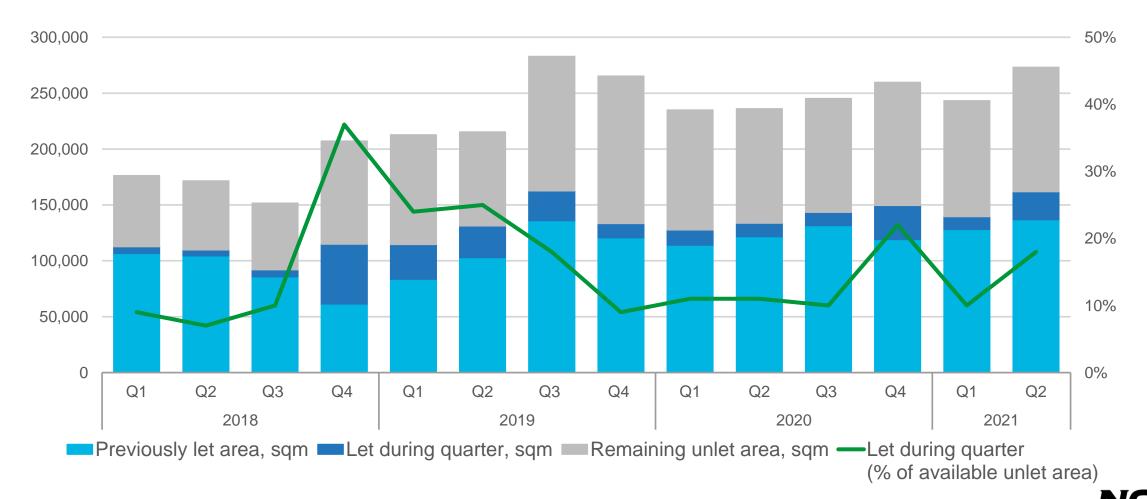


Strong letting in the quarter

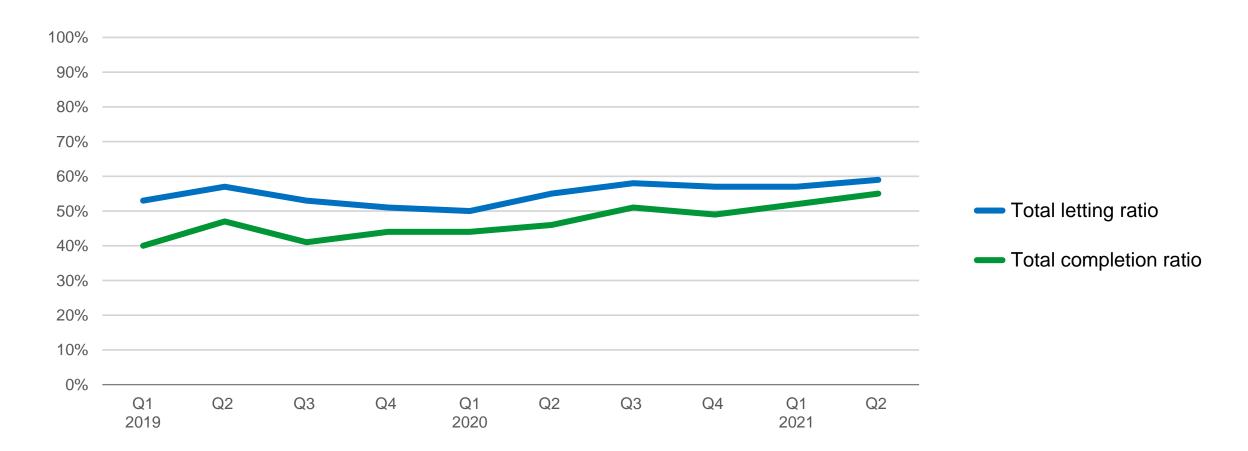
NCC AB

Letting also in 14 projects that are already sold and recognized in profit

24 new contracts in Q2



Letting and completion status





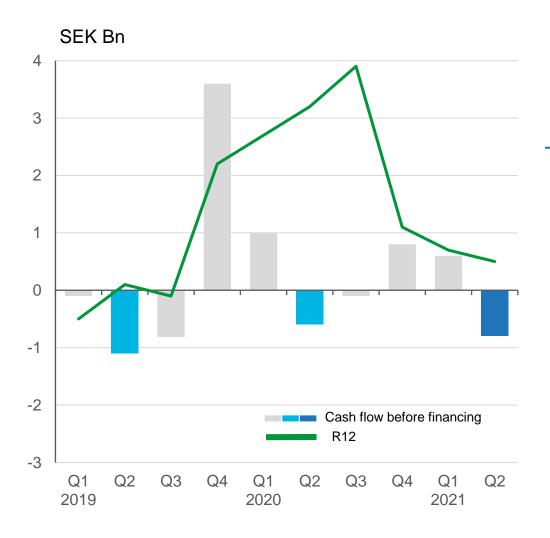
Earnings

	Q2		Jan-Ju	n	R12 Jul-Jun	Jan-Dec
SEK M	2021	2020	2021	2020	2020/2021	2020
Earnings in segments (all BAs)	550	570	468	706	1,664	1,902
NCC HQ and subsidiaries	-29	-47	-63	-92	-139	-168
Internal gains	-33	-18	-31	-17	-78	-64
Other group adjustments	-20	-26	-38	-173	-100	-235
Road Services	19	3	9	-10	-56	-75
Other & Eliminations total	-63	-87	-124	-291	-375	-542
EBIT	487	483	344	414	1,290	1,360
Financial items	-11	-20	-20	-41	-59	-80
EBT	476	463	324	373	1,232	1,281
Tax	-88	-28	-59	-22	-59	-22
Profit for the period	388	435	265	351	1,173	1,259



34

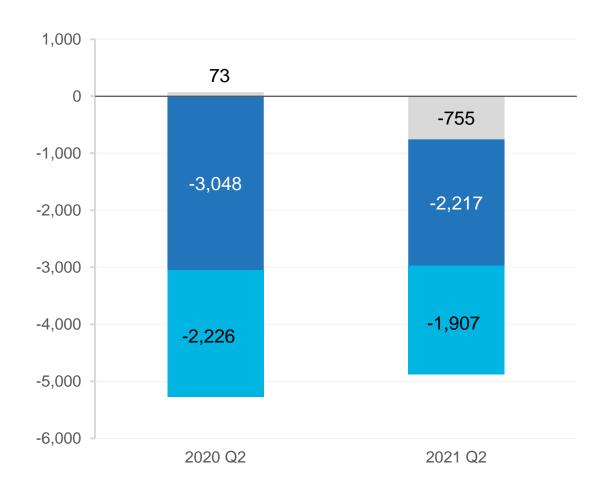
Cashflow



	Q2		Q2 Jan-Jun		R12 Jul-Jun	Jan-Dec	
SEK M	2021	2020	2021	2020	2020/2021	2020	
From operating activities	702	773	733	828	2,641	2,736	
From property projects	-812	-259	-779	37	-2,077	-1,262	
Other working capital	-470	-1,002	217	-350	662	95	
Investing activities	-192	-116	-348	-101	-709	-463	
Cash flow before financing	-772	-605	-177	413	517	1,106	



Net debt per Jun 30, 2021





*Corporate net debt excluding pension liabilities and leasing liabilities



Leasing liabilities

■ Corporate net debt

■ Pension liability



Tomas Carlsson

CEO



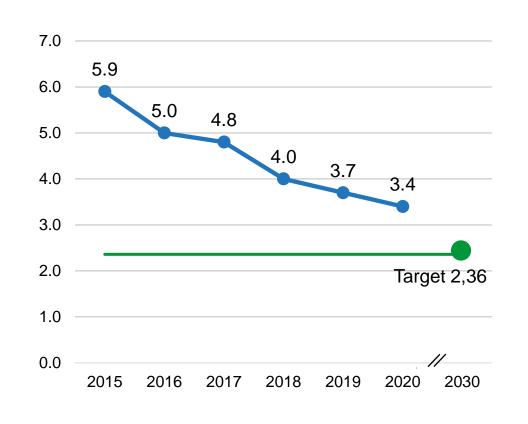
Financial targets

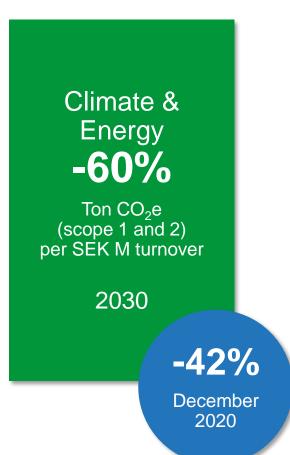


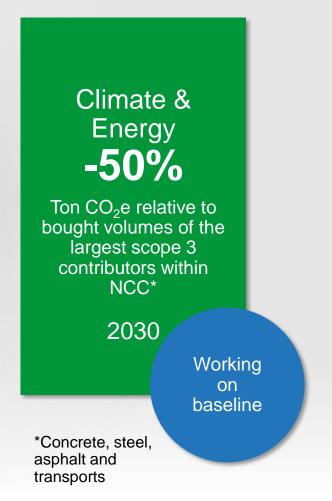


Climate & Energy – reported in Q1 and Q3 reports

CO₂e (ton)/MSEK

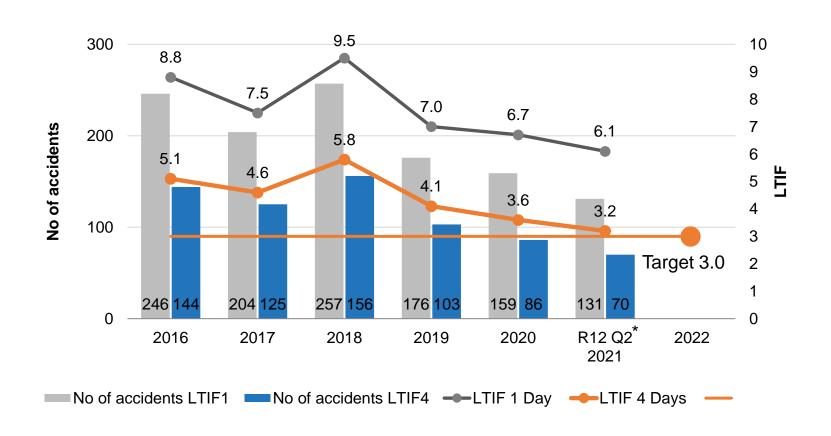








Health & Safety







Continuing our improvements – on the right track

- Strong orders received
- All contracting units perform better than last year
- Industry has potential to improve
- Property development as planned strong letting

NCC AB

Demand continues to be strong



